

#### **Overview**

Size 121sqm Bedrooms 2 Bathroom 1 Garage 1

#### **Malibu features**

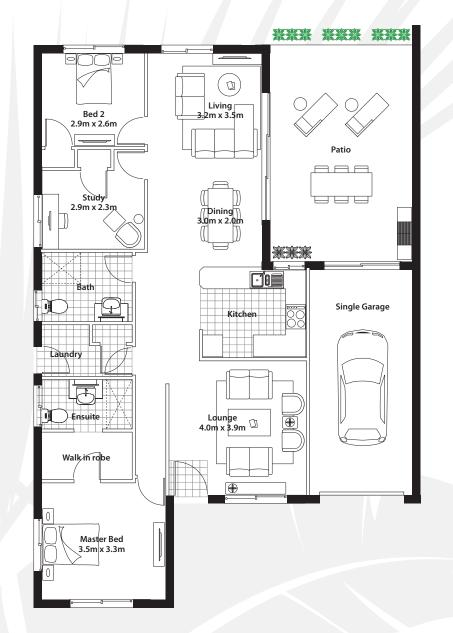
- Architect designed with large open spaces, promoting natural ventilation and sunlight to all areas
- Front entry patio with landscaped garden
- Well appointed living / dining area
- Solid brick construction
- Modern laminate kitchen equipped with a pantry, hotplates and oven
- Superior door hardware

- Quality tiling to wet areas, tap fittings and splash back
- Large covered rear patio overlooking private tropical garden
- Second bedroom is large enough to have friends and family come and stay
- Ample storage
- Reverse cycle air conditioning in living / dining area
- Remote controlled garage with direct villa access



### Beachwood

Floor Plan



#### **Overview**

Size 157sqm
Bedrooms 2 + study
Bathroom 2
Garage 1

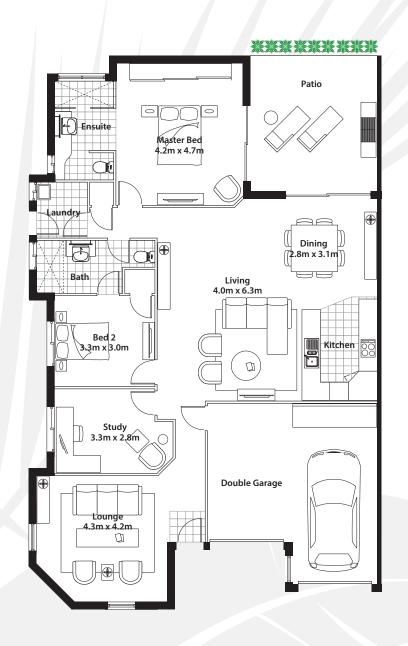
#### **Beachwood features**

- Architect designed with large open spaces, promoting natural ventilation and sunlight to all areas
- Front entry patio with landscaped garden
- Well appointed living / dining area with separate spacious lounge
- Modern laminate kitchen equipped with a pantry, hotplates and oven
- Superior door hardware
- Quality tiling to wet areas, tap fittings and splash back

- Large covered rear patio overlooking private tropical garden
- Large master bedroom with walk in robe and private ensuite
- Second and third bedrooms large enough to have friends and family come and stay
- Ample storage
- Reverse cycle air conditioning in living / dining area
- Remote controlled garage with direct patio access







#### **Overview**

Size 194sqm Bedrooms 2 + study Bathroom 2 Garage 2

#### **Maui features**

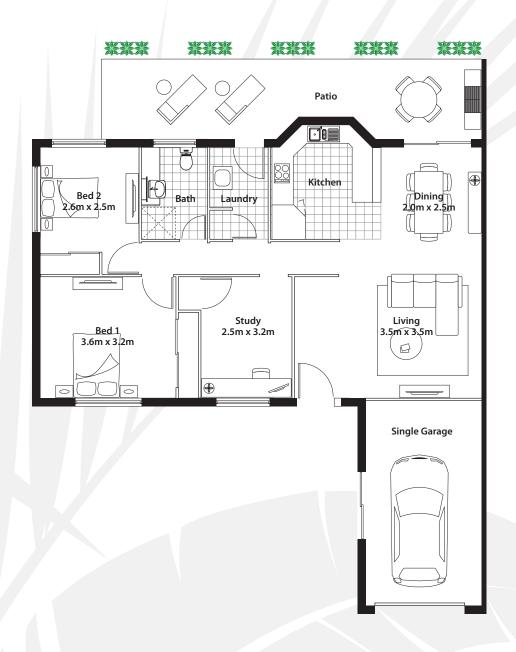
- Architect designed with large open spaces, promoting natural ventilation and sunlight to all areas
- Covered front entry patio with landscaped garden
- Well appointed living / dining area with separate spacious lounge
- Superb gourmet kitchen with granite bench tops, stainless steel dishwasher, wall oven, hotplate and range hood complimented by two-pack finish to joinery
- Superior door hardware

- Quality tiling to wet areas, tap fittings and splash back
- Large covered rear patio overlooking private tropical garden
- Large master bedroom with private ensuite
- Second and third bedrooms large enough to have friends and family come and stay
- Ample storage
- Reverse cycle air conditioning in living / dining area
- Remote controlled double garage with direct villa access



# Nautilus

Floor Plan



#### **Overview**

Size 133sqm Bedrooms 2 + study Bathroom 1 Garage 1

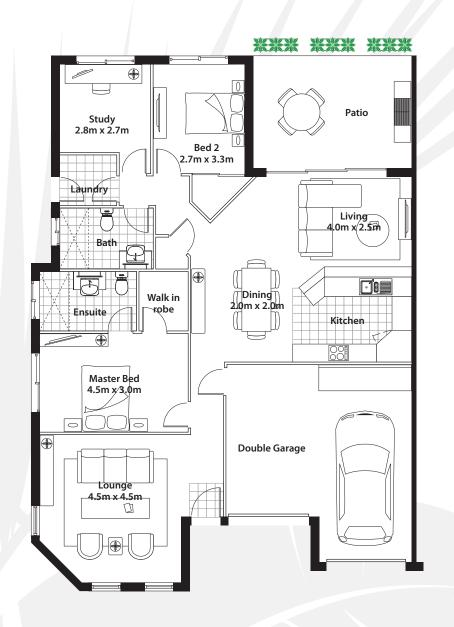
#### **Nautilus features**

- Architect designed with large open spaces, promoting natural ventilation and sunlight to all areas
- Front entry patio with landscaped garden
- Well appointed living / dining area
- Solid brick construction
- Modern laminate kitchen equipped with a pantry, hotplates and oven
- Superior door hardware
- Quality tiling to wet areas, tap fittings and splash back
- Large covered rear patio overlooking private tropical garden
- Ample storage
- Reverse cycle air conditioning in living / dining area
- Remote controlled garage



## Oceanic

Floor Plan



#### Overview

Size 172sqm
Bedrooms 2 + study
Bathroom 2
Garage 2

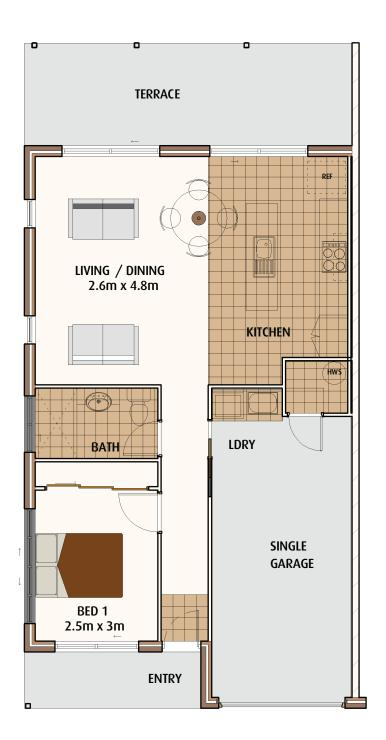
#### **Oceanic features**

- Architect designed with large open spaces, promoting natural ventilation and sunlight to all areas
- Covered front entry patio with landscaped garden
- Well appointed living / dining area with separate spacious lounge
- Superb gourmet kitchen with granite bench tops, stainless steel dishwasher, wall oven, hotplate and range hood complimented by two-pack finish to joinery
- Superior door hardware

- Quality tiling to wet areas, tap fittings and splash back
- Large covered rear patio overlooking private tropical garden
- Large master bedroom with walk in robe and private ensuite
- Second bedroom is large enough to have friends and family come and stay
- Ample storage
- Reverse cycle air conditioning in living / dining area
- Remote controlled double garage with direct villa access







#### **Aloha overview**

- 93sqm
- single storey
- 1 bedroom
- combined lounge and dining areas
- single lockup garage
- covered terrace area

#### **Aloha features**

- architecturally designed with compact open spaces ensuring natural breezes and sunlight to all areas
- covered front entry patio overlooking landscaped streetscape
- solid brick construction
- well appointed modern laminate kitchen with island bench, pantry, under bench oven and separate hotplates

- large bathroom
- quality tiling to wet areas and splash backs
- large sliding doors lead out to covered rear terrace area overlooking private tropical garden
- ample storage space